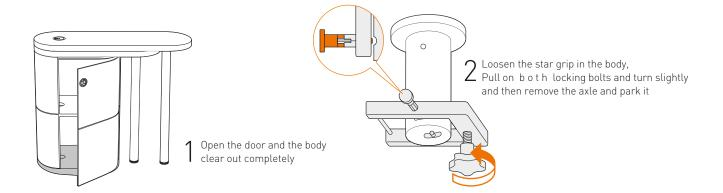
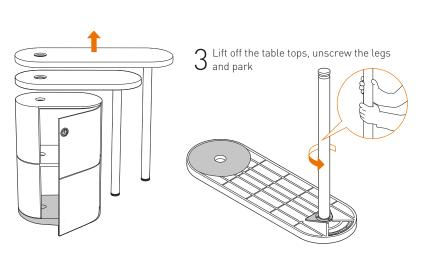
Packing in the Transport Case

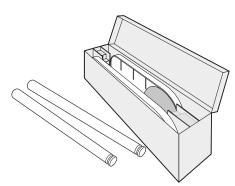
Unpacking from the Transport Case – see back



also as video

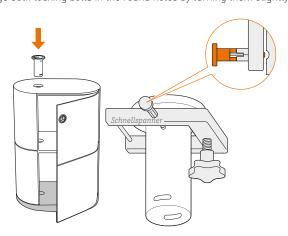


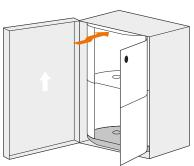




4 the table tops – facing outwards – in the compartments, then the legs in the compartment between the table tops, the short leg at the bottom

 $5\,$ Lift the quick release in the body and insert the axle, engage both locking bolts in the round holes by turning them slightly





Slightly lift the open body into the Push and close the upright case – if necessary, close the case horizontally



Unpacking from the Transport Case

Pack in the Transport Case – see back



also as video

